FEATURES

- 24V AC or DC operation
- 12A/120V AC rated contacts
- ❖ LED relay indication
- ❖ Small size 1.2" by 2.3"

APPLICATIONS

- Remote mounted control relay
- ❖ Maintain low voltage panel requirements
- * Remote Fan start stop control
- Status feedback relay

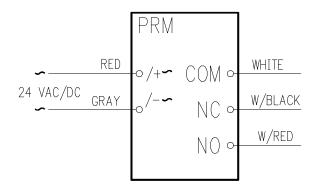
DESCRIPTION

The PRM accepts 24V AC/DC and a green led indicates when the relay is energized. The PRM uses a SPDT or form C relay output rated at 12A @ 120V AC.

MOUNTING


The PRM may be mounted by using a #8 x 11/4" self tapping screw, or by the double-sided adhesive tape, both provided, or by enclosing it in a handy box.

WIRING CONFIGURATION



ORDERING INFORMATION

PRM 24V AC/DC Relay Module



SPECIFICATIONS

SIZE: 1.2" L x 2.3" W x .95" H

MOUNTING: 2" L x 1" W Double-sided foam tape

And 1.25" self tapping Phillips screw

POWER: 24V AC .35VA 50/60Hz or

24V DC @ 15mA

AMBIENT TEMP: 0-50°C

RELAY SPECIFICATIONS

RELAY: Form C with contact rated for:

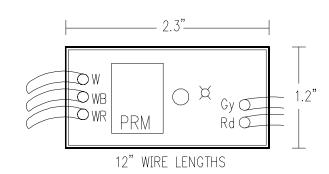
> 12A @ 120V AC, 10A @ 28V DC, 10A @ 250V AC.

Mechanical life >100 million ops.

CONNECTIONS: 12" 18 AWG UL# 1015 listed wire

Qty. 7 wire nuts

PHYSICAL CONFIGURATION



Phone (801) 262-6400, 1-800-261-3602

REV 5/02